

European Training Network for the Remediation and Reprocessing of Sulfidic Mining Waste Sites

Sustainable use of (cleaned) sulfidic mining waste in ceramics

Wienerberger **Building Material Solutions**

F. Veiga Simão^{1,2*}, H. Chambart¹, V. Cappuyns²

¹Central Laboratory for Clay Roof Tiles, Wienerberger NV, Belgium ²Research Centre for Economics and Corporate Sustainability, KU Leuven, Belgium *francisco.veiga@wienerberger.com | +351 916 226 885



Rationale

According to Eurostat, in 2016, mining and quarrying waste accounted for over 25%, representing around 600 Mt, of all the EU28 waste output. Not only that but also the storage space limitations, landfill costs, resource scarcity (EU 2017 CRMs list), environmental

Main goal

To investigate the possibilities to replace primary raw materials for ceramics by (cleaned) sulfidic mine waste residues, taking into account production parameters, product quality and environmental issues.

Milestones

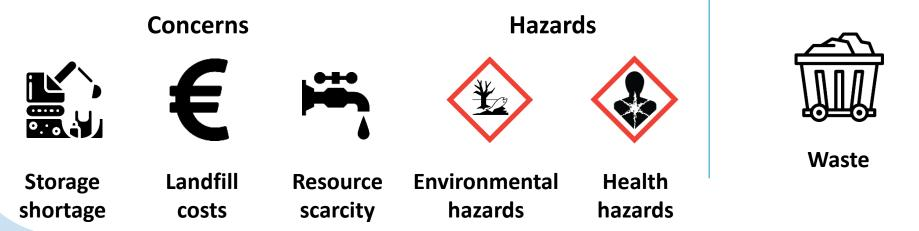
PhD starting month: February 2019 (M6)

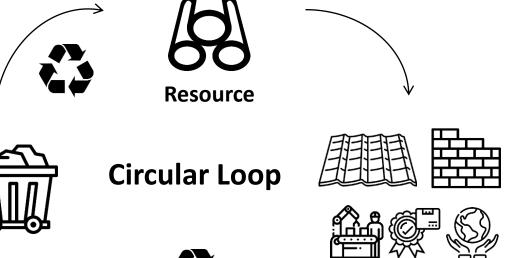
Develop ceramics (roof tiles, blocks, pavers, pipes and bricks) in which primary raw materials, such as clay or sand, are totally/partially replaced by mine waste materials (10-40%), matching technical, aesthetical and chemical criteria (M24).

Roof tiles: 5% (initial test) of uncleaned mine waste used by partly replacing local clay and local sand.

Blocks: 10% of uncleaned mine waste used by totally replacing local sand and partly red filler.

(acid mine drainage) and health hazards (acidic water-rich metals), put this type of waste as one of the key priorities in Europe.





Certified


Product

Meet environmental legislation (VLAREMA in Flanders) and European product standards (EN1304 for roof tiles, EN1344 for pavers, EN771-1 for bricks and blocks and EN295 for pipes) (M40).

VLAREMA tests (metals + organic compounds + column leaching) already done in 3 of the 4 uncleaned \checkmark mine waste materials.

Deliverables:

- 5 oral/poster presentations (M14 CYSC2019, M19 7th MCAA GA, M24 ICC8, M33 and M46).
- 3 peer-reviewed papers (M25, M37 and M48) work in progress for 1st paper M25.
- 2 secondments (M21+M25 in KU Leuven and M27+M34+M35 in VITO).



0.1 0.8 0.5 0.7 0.01 9.6 4.5 6.8 ICP-OES (HNO₃/HClO₄/HF digestion according to ISO 14869-1:2001) Geochemistry (Trace elements) 0.15 to 0.25 g of dried sample (sieved 250 µm) Sample preparation mg/kg n=1 mg/kg mg/kg mg/kg 3282.9 1435.9 2928.1 2567.9 32176.5 178866.2 137563.2 122824.3 3750.1 11776.8 5796.4 13085.1 Ca 19065.8 11913.6 18631.3 22150.9 4968.9 6316.5 12073.8 9692.3 652.4 3259.9 598.5 583.9 4821.0 430.3 2598.3 1610.8 78.6 34.3 90.6 91.2 366.3 157.5 305.6 419.8 Со 19.6 42.0 64.1 46.2 60.4 33.6 58.8 56.4 23.1 857.7 2226.2 7039.2 Cu 30.6 68.3 47.1 52.5 29.8 5142.5 797.5 614.0 Pb 136.8 14685.9 3724.7 1890.0 Geochemistry (Soluble sulphates) IC $(H_2O_2/Na_2CO_3-NaHCO_3$ solution according to NBN EN ISO 10304-1 (2009)) Reflux dried sample (sieved 250 μm) with distilled water during 6 hours Sample preparation % (5g/150ml) n=1 % (18g/150ml) % (1.5g/150ml) % (1.5g/150ml) 0.01 3.2 7.3 SOx 1.1 ICP-MS (N destruction according to CMA/2/I/B.5, NBN EN ISO 17294-2:2003) Geochemistry (Leachates*) 50 ml sample + 0.8 ml H2SO4/l Sample preparation mg/kg n=1 mg/kg mg/kg mg/kg 0.04 0.46 0.7 0.12 As 0.001 Cd 29 0.0037 0.99 0.065 0.02 0.03 0.31 0.05 <2.6 1200 0.047 0.0004 0.0004 0.00039 < 0.00084 0.05 0.055 8.5 5 0.05 2.5 0.046 0.12

*Leachates from column leaching test according to method CMA/2/II/A.9.1, NEN 7373 (2004) with L/S_{cum} = 10 (7 fractions)

0.18

n= number of samples

Zn

Values above VLAREMA guidance values for metal concentration (mg/kg): As (250), Cd (10), Cr (1250), Cu (375), Hg (5), Ni (250), Pb (1250) and Zn (1250)

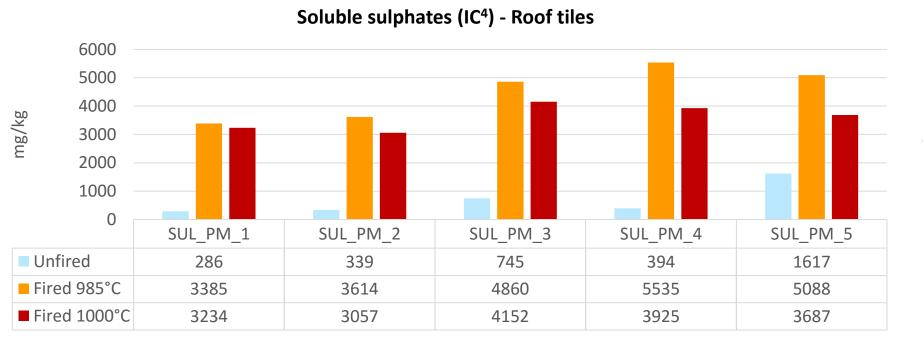
2600

		65°C) and Blocks 965°C)									
Technical properties – Roof tiles and Blocks											
Ceramic mixture	Test piece code	Plasticity (Pfefferkorn)	Drying shrinkage	Firing / Total shrinkage		Water absorption		Saturation level (E _{prog} /E _{fullvac})		E-modulus	
		imprint (mm)	%	%		%		%		GPa	
Roof tile mixture	Roof tile test piece code	Unfired mix	Industrial dryer	Lab 985°C	Lab 1000°C	E _{prog} 985°C	E _{prog} 1000°C	Lab 985°C	Lab 1000°C	Lab 985°C	Lab 1000°C
Reference (standard)	SUL_PM_1	7.3	6.4	1.5 / 7.8	1.9 / 8.3	7.3	6.3	72	65	17.6	19.6
Ref. (-4% local clay -1% local sand) + 5% SUL_PL_62_I	SUL_PM_2	8.0	6.2	1.5 / 7.7	2.0 / 8.2	7.7	6.9	73	69	16.5	18.5
Ref. (-5% local sand) + 5% SUL_FR_01	SUL_PM_3	7.0	6.1	1.7 / 7.9	2.4 / 8.6	6.6	5.1	68	57	20.9	22.8
Ref. (-5% local sand) + 5% SUL_NC_01	SUL_PM_4	6.7	6.0	1.6 / 7.6	2.1/8.1	6.7	5.3	70	60	20.0	22.2
Ref. (-5% local sand) + 5% SUL_NC_03	SUL_PM_5	6.1	6.0	1.8 / 7.7	2.3 / 8.3	7.1	5.8	72	65	19.7	22.8
Block mixture	Block test piece code	Unfired mix	Industrial dryer	Lab 965°C		Е _{24h} 965°С		Lab 965°C		Lab 965°C	
Reference (standard)	SUL_ZM_1	7.3	5.4	0.8 / 6.2		11.4		Not Applicable		14.0	
Ref. (-5.6% regional sand -4.4% imported filler R) + 10% SUL_PL_62_I	SUL_ZM_2	6.0	5.3	0.7 / 6.0		10.1		Not Applicable		18.2	
Ref. (-5.6% regional sand -4.4% imported filler R) + 10% SUL_FR_01	SUL_ZM_3	6.3	5.6	0.7 / 6.3		11.0		Not Applicable		17.6	
Ref. (-5.6% regional sand -4.4% imported filler R) + 10% SUL_NC_01	SUL_ZM_4	6.3	5.4	0.6 / 6.0		11.2		Not Applicable		16.4	
Ref. (-5.6% regional sand -4.4% imported filler R) + 10% SUL_NC_03	SUL_ZM_5	5.0	5.4	1.1 / 6.4		1	11.4 Not A		plicable	17.4	

test pieces (max.

tiles 985°C + 1000°C

pieces



extruder

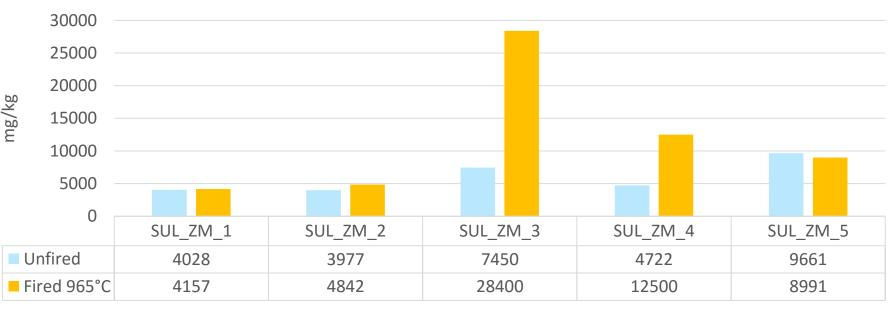
Efflorescence test⁵ - Roof tiles




Soluble sulphates (IC⁴) - Blocks

pieces (985°C top and 1000°C bottom)

pieces (965°C)





lues above VLAREMA limit values for leachates (mg/kg): As (0.8), Cd (0.03), Cr (0.5), Cu (0.5), Hg (0.02), Ni (0.75), Pb (1.3) and Zn (2.8



During this research study there were planted around 56 trees. Join the movemen and use *ecosia.org* as your web search engine and search the web to plant trees! 45 searches = 1 tre

0.62

530





² Dried 105°C + Shredded ³ Dried 105°C + Grinded (jaw breaker) ¹ Dried 105[°]C.

⁴ Ion Chromatography (IC): for unfired raw materials sample preparation includes refluxing dried sample (sieved 250 μm) with distilled water during 6 hours + for fired products includes shaking dried sample (sieved 250 μm) with distilled water (L/S) 200ml/20g at 120 strokes/ ⁵ Efflorescence: 3x cycles of partly immersion of fired test pieces in water during 3 days + 1 night 50°C drying stove. Finishing the 3 cycles, dry again the fired test pieces but this time at 105°C in a drying stove (Roof tiles pieces tested in horizontal position and Blocks pieces tested in vertical position)

Conclusions

- Roof tiles and blocks test pieces present general positive results on technical properties. Aesthetical aspects with no dry efflorescence but efflorescence after firing was visible in all the test pieces (on the block test pieces including the reference). Chemically, apart from Plombières tailing material, all the other test pieces presented higher values of soluble sulphates when compared to the reference.
- Therefore, Plombières tailing material (SUL_PL_62_I) can be considered the best fit when partly replacing local clay (4%) and local sand (1%) on the standard roof tile mixture and when totally replacing local sand (5.6%) and partly replacing filler R (4.4%) on the standard block mixture. Nevertheless, Plombières test pieces presents small, but visible, efflorescence stains after firing on roof tiles test pieces and evident efflorescence on the block test pieces most probably due to which increase the percentage of finer material in the mixture (finer porosity \rightarrow more sulphates trapped during sintering \rightarrow more efflorescence).

Next steps

- Produce new sample mix with two Plombières tailing residues (SUL_PL_62_I + SUL_PL_55_J).
- VLAREMA tests (metals + organic compounds + column leaching) on new Plombières mix sample.
- Test new Plombières mine waste using the same (5% for roof tiles and 10% for blocks) and higher amounts (up to 20% in roof tiles and blocks).
- Column and tank leaching test once we have all the fired ceramic roof tiles and blocks test pieces using different amounts of mine waste (VITO secondment).
- Start testing other proposed ceramic products, firstly pavers and pipes (higher firing temperatures), and finally facing bricks.
- Verify compliance with European product standards (EN1304, EN1344, EN771-1 and EN295).



This project has received funding from the European Union's EU Framework Programme for Research and Innovation Horizon 2020 under Grant Agreement No 812580.

